

The Timescale of Surface Charging Events

J. E. Mazur¹, J. J. Likar², J. F. Fennell¹, J. L. Roeder¹, P. O'Brien¹, & T. B. Guild¹

¹The Aerospace Corporation ²Lockheed Martin Commercial Space Systems

Presentation to the 2010 Spacecraft Charging Technology Conference

21 September 2010

©2010 The Aerospace Corporation

Title: The Timescale of Surface Charging Events

Author Names: J. E. Mazur¹, J. J. Likar², J. F. Fennell¹, J. L. Roeder¹, P. O'Brien¹, & T. B. Guild¹

Presenter: Dr. J. E. Mazur

Organizations:

¹The Aerospace Corporation

²Lockheed Martin Commercial Space Systems

Classification: Unclassified

Categories: Surface Charging; Electrostatic Discharge; Environment Specification

Abstract:

The timescale for creating high potentials on shadowed spacecraft surfaces depends on the conductivity of the surface in question, whether the neighboring surfaces are tied to the spacecraft frame or not, and on the space environment input. It is understood from laboratory and spaceflight measurements that the likelihood of a large surface potential and the timescale over which it might occur depends on these variables, yet the complex interplay between them makes the hazard difficult to assess even in controlled experiments. In this paper we approach the specific question of the timescale of surface charging using several datasets in several orbit regimes: GEO, HEO, and LEO. The measurements we will show involve different approaches to the question of surface charging and subsequent ESD (GEO: surface charge monitors; HEO: direct plasma measurements; LEO: anomalies due to surface charging). However, the main strengths of the data derive from their long duration covering multiple years and their occasional overlap in time. At the meeting we will thus report on the timescale of surface charging events at different locations in the magnetosphere across ~11 years of geomagnetic activity. The results will be relevant for assessments of space system impact due to surface discharges and ESD, simulations of surface charging, and laboratory testing of flight systems designs.

This work was supported under The Aerospace Corporation's Independent Research and Development Program.



Objective & Outline

 Objective: Derive the worst-case timescales for surface charging in a variety of orbits

Outline:

- Details of the three surface charging databases
 - Examples from LEO, HEO, and GEO
 - Local time dependence
 - Seasonal dependence
- Results of the charging event duration study
- Summary

Surface Charging Databases

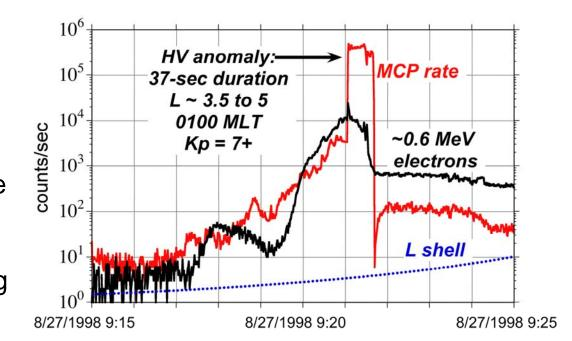
- This survey includes signatures of the surface-charging hazard observed in three orbital regimes: LEO, HEO, and GEO.
- Portions of the HEO and GEO measurements have been discussed previously in the literature and at previous satellite surface charging conferences, while the LEO example has not been as widely discussed.

Orbit	Vehicle	Survey	Survey	Surface charging	Reference
		start date	stop date	measurement	
				technique	
LEO	SAMPEX	12/11/1992	8/4/2002	LICA instrument	This paper
				anomalies	
HEO	HEO2	8/8/1995	8/9/2002	Frame potential	Fennell et al.
				/Plasma analyzer	2008
GEO	Intelsat	7/10/1997	2/6/2002	Differential	Bogorad et al.
	802			potential/Charge	1995
				plate analyzer	



An Example From the LEO Database

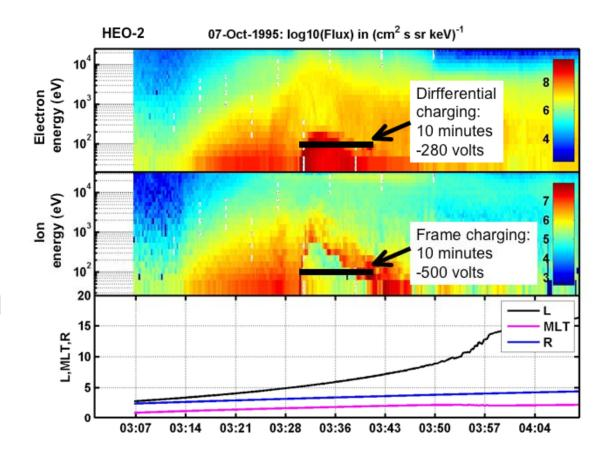
- A commonly cited example of satellite surface charging in LEO is from the DMSP vehicles (e.g. Gussenhoven et al. 1985; Frooninckx & Sojka 1992 & references therein).
- Thus, it was a surprise to encounter a set of LEO anomalies that have more in common with surface charging signatures at GEO rather than within the unique conditions of auroral arcs.
- This figure shows one such event from the SAMPEX satellite
- The subsequent figures in this talk show more evidence for why we believe these anomalies are a unique signature of surface charging in LEO





An Example From the HEO Database

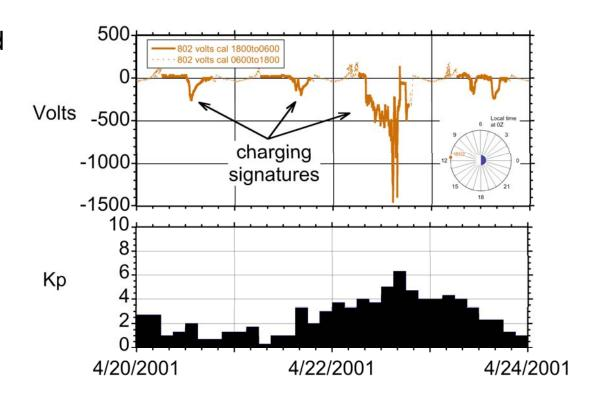
- Fennell et al. [2008]
 recently reviewed the
 statistics of HEO
 charging events using
 a plasma analyzer on
 board the HEO2
 spacecraft
- For this paper we used the same dataset as the Fennell et al.
 [2008] study





An Example From the GEO Database

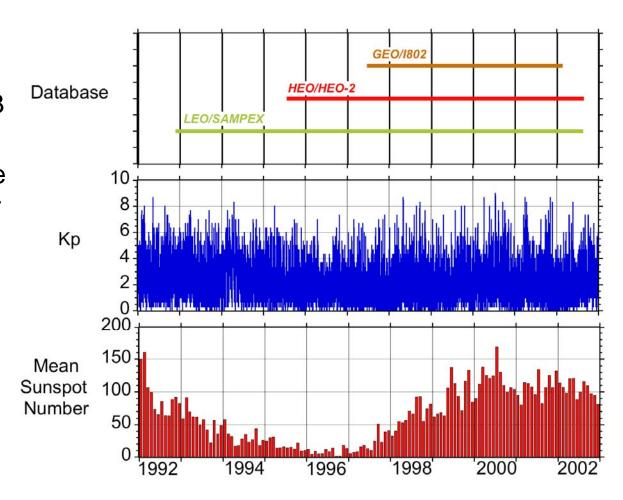
- There are many published examples of surface charging in GEO
- Here we used the charging signature from a charging plate analyzer (Bogorad et al. 1995) on board one of the Intelsat satellites (e.g. Ozkul et al. 2001; Koons et al. 2006; Likar et al. 2009).



 The Intelsat database benefits from very long time coverage, a clear response to plasmasheet electrons when the sensor is in shadow, and the ability to place a wide range of thresholds on the charging level

Solar Cycle Coverage

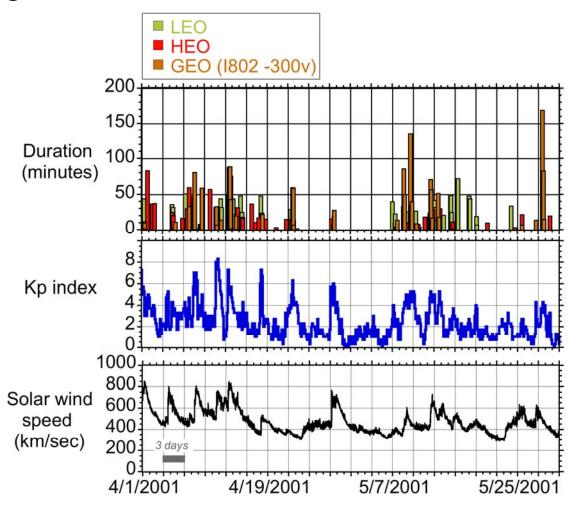
- Our three charging datasets overlapped in time during solar cycle 23
- The LEO database is the only one that included the descent to the 1996 solar minimum when several recurrent high-speed solar wind streams led to severe geomagnetic storms
- However, geomagnetic activity that leads to surface charging occurred within every dataset





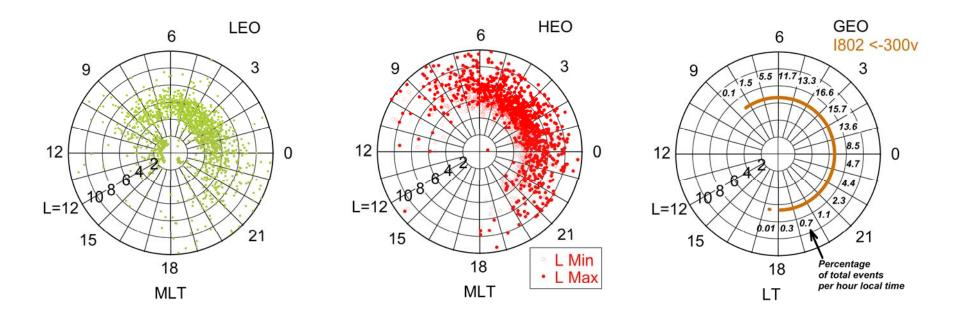
Coincident Charging Signatures

- The figure shows a 2 month period in 2001 in order to establish that our charging signatures responded to the same environmental inputs, at least on the timescale of a few days
- We chose not to focus on the studies of specific events across the three orbits





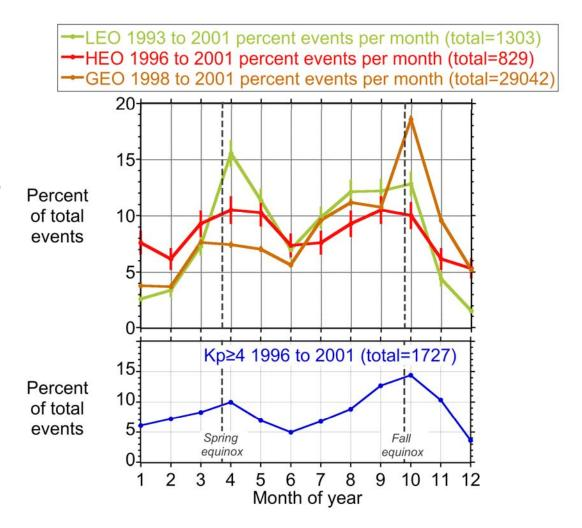
Organization By Local Time



- Event occurrence versus L shell and local time is a common way of organizing the data to show the unique signature of the drift of plasmasheet electrons from the magnetotail towards dawn local time.
- This has been done with the GEO and HEO databases already (Ozkul et al. 2001; Fennell et al. 2008) but we combine all the datasets here to emphasize the point that they show the same phenomenon.

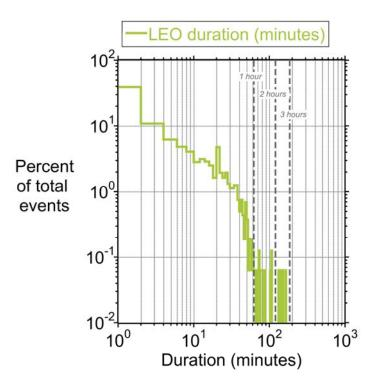
Seasonal Probabilities

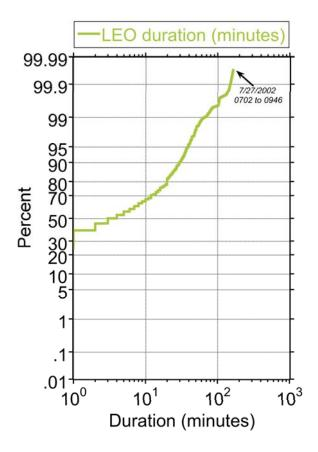
- One expects a semiannual variation in the charging signatures because the driving geomagnetic activity exhibits such a pattern due to the projection of the interplanetary magnetic field on the magnetosphere. (Russell & McPherron 1973)
- To our knowledge, this is the first time such a seasonal variation has been shown for charging in a wide range of orbits





LEO Duration

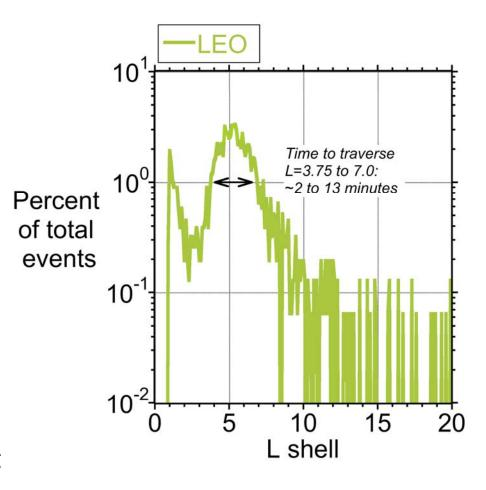




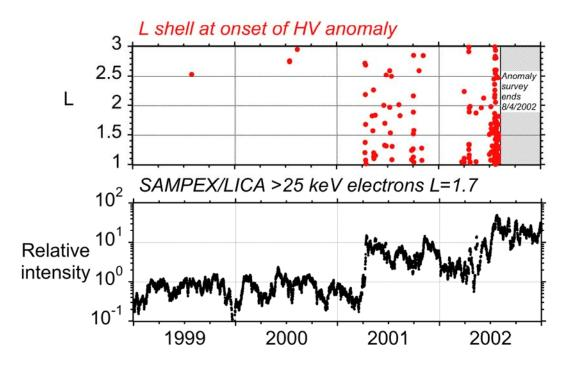
- It is puzzling that we encountered charging-related anomalies that lasted a significant fraction of the LEO orbital period (~ 90 minutes)
- Timescale to traverse L=3.75 to 7 is 2 to 13 minutes
- The worst-case in July 2002 lasted 164 minutes

LEO: L Shell Traversal Rate

- It took the SAMPEX vehicle as long as 13 minutes to traverse this range of L, but the most likely traversal time was closer to 2 minutes.
- Thus, anomalies sometimes continued well beyond the spatial region within which the plasmasheet electrons were likely located.
- One might have expected that the charging-related anomaly would cease if the electron input was no longer present; this was clearly not the case

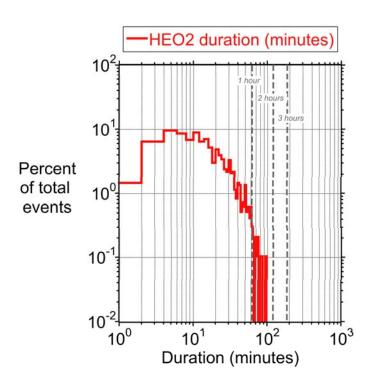


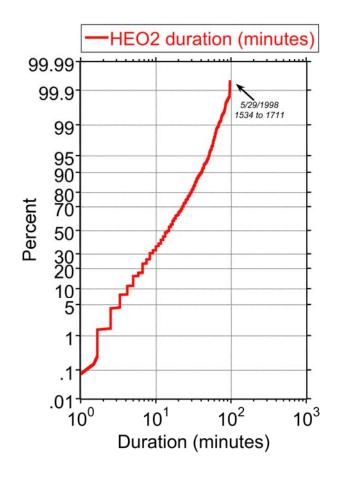
Unique Low-L LEO Events



- One unique aspect of this LEO database is the presence of events well inside the typical inner edge of the plasmasheet.
- The anomalies that occurred below L=2 appeared after April 2001 and were most prevalent in July 2002.
- We suggest that they were related to intense and long-lived injections of electrons into the inner radiation belt that appeared in mid-2001

HEO Duration

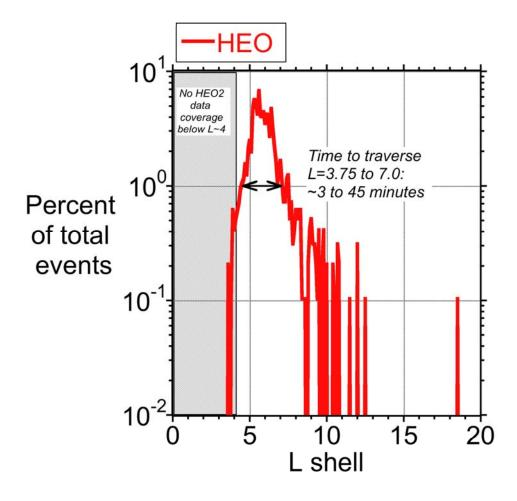




- As was the case for LEO, we also had events that appear to last longer than the time required to traverse the nominal charging region
- Timescale to traverse L=4 to 7 is 3 to 45 minutes
- The worst-case in May 1998 lasted 97 minutes

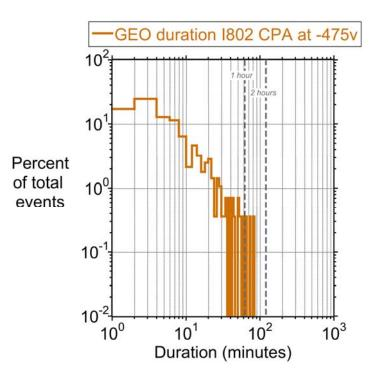
HEO: L Shell Traversal Rate

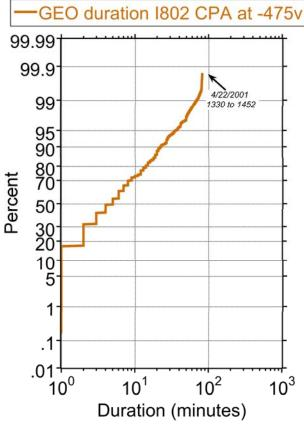
- The typical timescale for traversals of L=3.75 to 7 ranges up to 45 minutes, yet there were 22 events that lasted longer than 60 minutes
- These long-duration events correlated with the maximum L shell of the charging, meaning that while the longest lasting events began near L=4 to 5, they continued up to higher L, beyond GEO





GEO Duration




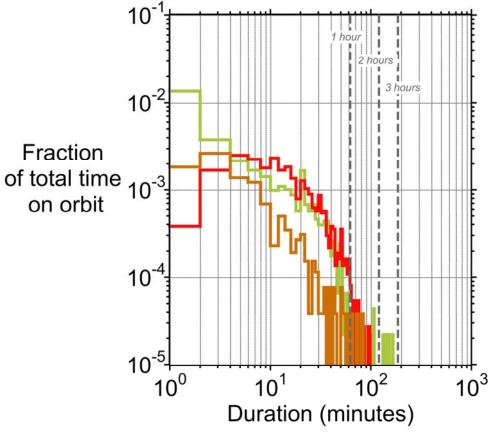


- For GEO we have the added variable of charging threshold; here we show the 99.9% worst-case charging level (other thresholds are shown in the paper)
- The slope of the duration distribution changes little with the threshold potential, and we are able to almost arbitrarily define the worst-case charging duration from as long as ~12 hours to as short as ~80 minutes.
- These histories are directly proportional to the distribution of timescales of changes in the charging environment itself.

Normalized Distributions

- These distributions imply that for surface charging lasting a few to 10 minutes, the LEO and HEO frequencies of occurrence were comparable.
- All three orbits had worst-case durations between 1 and 2 hours
- It is interesting that if one chooses a lower GEO potential than shown here, then the worst-case duration at GEO can be an order of magnitude longer than HEO's 97 minutes







Summary (1 of 2)

- The databases had these major shortcomings:
 - unknown charging level (and exact anomaly mechanism) for LEO
 - minimum L shell of ~4 for HEO
 - unclear choice of appropriate charging level to choose for GEO.
- We note that the HEO charging level was low (-30 volts), so the HEO dataset was not restricted to the worst-case levels.
- The LEO and HEO events had similar occurrence probabilities suggesting a sensitivity to relatively low-level charging in LEO, although we cannot prove this directly with the LEO anomalies.

Summary (2 of 2)

- We find several compelling aspects of vehicle surface charging in the magnetosphere that are quantitative, reproducible, and might serve as a reference for future measurements or laboratory work on the surface charging phenomenon:
 - 1. Worst-case durations for LEO (164 minutes) and HEO (97 minutes)
 - 2. Both LEO and HEO longest-duration events were much longer than the orbital residence time within the nominal L=4 to L=6 surface charging region (on the order of 10 and 50 minutes for LEO and HEO, respectively)
 - 3. Worst-case duration for GEO that varied from 667 minutes at -100 volts to 82 minutes at -475 volts
 - 4. Within these databases, there were comparable likelihoods for LEO and HEO charging events to occur and last the same amount of time at both orbits (e.g. at a 10 minute duration, both LEO and HEO likelihoods were ~ 2e-03)
 - 5. New evidence for LEO vehicle charging inside L=2 during intense injections of electrons into the inner magnetosphere
- It is clear that a simple residence time argument is insufficient to characterize the worst-case duration for surface charging in LEO and HEO
- For GEO, the worst-case duration depends more on the charging level than on traversal rate through the relevant local times.

References

- Korth, H., M. F. Thomsen, J. E. Borovsky, and D. J. McComas (1999), Plasma sheet access to geosynchronous orbit, *J. Geophys. Res.*, 104(A11), 25, 047–25, 061
- Bogorad, A., C. Bowman, A. Dennis, J. Beck, D. Lang, R. Herschitz, M. Buehler, B. Blaes, and D. Martin, Integrated environmental monitoring system for spacecraft, *IEEE Trans. Nucl. Sci.*, 42, 2051, 1995
- Likar, J. J., A. L. Bogorad, R. E. Lombardi, R. Herschitz, D. Pitchford, G. Kircher, and M. J. Mandell, Spacecraft Charging Monitoring at GEO: Natural and Electric Propulsion Environment Measurements, 47th AIAA Aerospace Sciences Meeting Including The New Horizons Forum and Aerospace Exposition 5 - 8 January 2009, Orlando, Florida
- Ozkul, A., Lopatin, A., Shipp, A., Pitchford, D., Mazur, J. E., Roeder, J. L., Koons, H. C., Bogorad, A., and Herschitz, R., 的nitial Correlation Results of Charge Sensor Data from Six INTELSAT VIII Class Satellites with Other Space and Ground- Based Measurements, *Proceedings of the 7th Spacecraft Charging Technology Conference*, SP-476, ESA, Noordwijk, The Netherlands, 2001, pp. 293–298.
- Koons, H., J. E. Mazur, A. Lopatin, D. Pitchford, A. Bogorad, R. Herschitz, Journal of Spacecraft and Rockets 2006 0022-4650 vol.43 no.1 (178-185) doi: 10.2514/1.10805

Frooninckx, T. B. and J. J. Sojka, Solar cycle dependence of spacecraft charging in low earth orbit, *J. Geophys. Res.*, vol. 97, no. A3, pp. 2985–2996, 1992.

Gussenhoven, S., D. A. Hardy, F. Rich, W. J. Burke, and H.-C. Yeh, High-level spacecraft charging in the low-altitude polar auroral environment, J. Geophys. Res., 90, 11,009,1985.

Spence, H. E., J. B. Blake, and J. F. Fennell, Surface charging analysis of high-inclination, high-altitude spacecraft: Identification and physics of the plasma source region, *IEEE Trans. Nucl. Sci.*, vol. 40, no. 6, pp. 1521–1524, Dec. 1993

Russell, C., and R. McPherron (1973), Semiannual Variation of Geomagnetic Activity, J. Geophys. Res., 78(1), 92-108.

Fennell, J. F. and J. L. Roeder, HEO Satellite Surface Charging in 1995-2002,, 9th S/C Charging Conf.

